
Alsace & Lorraine Eastern France on the Canal de la Marne au Rhin



Cruise Alsace & Lorraine Aboard the 12 passenger Panache

In the Summer and Autumn, Panache cruises the beautiful waterways of Alsace & Lorraine. It is a region in Eastern France with a unique mix of French and German cultures, Baroque and Romanesque architecture, storybook villages, diverse culinary specialities and wonderful white wines. Panache is a stylish twelve passenger hotel barge, with spacious public areas and six comfortable double or twin en suite cabins. All the bathrooms have twin handbasins and oversized showers. There are panoramic windows in the saloon and the hotel barge has been fitted out in traditional yacht style with brass and mahogany fittings. A large sun deck and spa pool, plus 12 bicycles for guests' use to explore the towpath complete the picture.

La Nouvelle Etoile also cruises in Alsace & Lorraine in late summer. See page 54.

Typical Cuisine Aboard

Regional Specialities


Braised Veal in Red Wine Sauce; Roasted Duck a l'Alsacienne; Magret de Canard aux Mirabelles; Le Baeckeoffe d'Alsace

Cheese Board

Tomme Fermier d'Alsace; Munster-géromé; Tomme de Yenne; Mattons; Roussot; Caprice des Dieux

A taste of a unique blend of cultures - in style







- Domaine Weinback, Gewurztraminer
- Paul Humbrecht, Cremant d'Alsace
- Kulmann Platz, Pinot Gris
- Domaine Bouchard Père & Fils, Pouilly Fuissé
- Praelatenberg, Riesling Grand Cru
- Domaine Colombo, Cornas 'Terres Brûlées'
- Domaine Brocard, Chablis Premier Cru
- Domaine Bouchard Père & Fils, Montagny Premier Cru

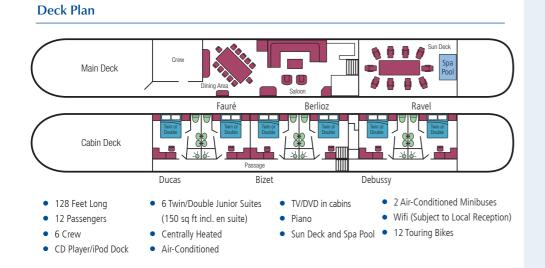






Cruise Highlights

- Tour the beautiful city of Strasbourg and visit its Gothic cathedral
- Explore the Route des Vins d'Alsace
- Visit the Meteor Brewery, founded in 1640
- Experience an ascent or descent of the unique Arzviller boat elevator
- Visit the spectacular René Lalique Collection
- Tour of Sarrebourg including a visit to the Chagall chapel
- Enjoy a candlelit meal whilst cruising through the two Arzviller tunnels
- Excellent towpath for walking & cycling
- "Biking Plus" option available



Canal de la Marne au Rhin Panache

ITINERARY*

Sunday, Day 1

Krafft

Guests are met in Strasbourg and transferred by private chauffeured minibus to Panache for a Champagne welcome and the first opportunity to meet your crew. Perhaps there is time for a walk or cycle ride before dinner on board.

Monday, Day 2 Krafft to Strach

Krafft to Strasbourg

Our day starts with a morning cruise, across the Gran Ried wetlands and home to an abundance of birdlife, to arrive at the historic city of Strasbourg. Later, we enjoy a tour of the beautiful 'capital city of Europe' including, of course, a visit to the 12th century Gothic pink sandstone cathedral, home to an astronomical Renaissance clock and soaring spire. We visit Place Gutenberg and explore La Petite France, a pedestrian area brimming with half-timbered houses, boutique shops and cafés. Dinner on board.

Tuesday, Day 3

Strasbourg to Waltenheim-sur-Zorn

After breakfast, our cruise takes us past the impressive European Parliament building and on through the Brumath Forest to the picturesque village of Waltenheim-sur-Zorn, where the barge moors next to a typical Hansel and Gretel style inn, or 'bierstub'. This afternoon we enjoy a scenic drive into the rolling Vosges hills on the Route des Grands Vins, where the finest wines of Alsace are produced, and a private tasting of Gewürztraminer, Pinot Noir and Riesling wines at a long-established winemaker, such as Domaine Pfister. Returning to Panache, we head to the bierstub for aperitifs and some traditional Alsatian 'flammeküeche', or tarte flambée. Dinner on board.

Wednesday, Day 4

Waltenheim-sur-Zorn to Saverne

This morning we take a guided tour, with an optional beer tasting, at the Meteor Brewery, founded in 1640 and the last privately-owned brewery in Alsace. Returning to Panache, we cruise further along the canal, with good walking and cycling opportunities, to the enchanting town of Saverne where history traces back over 2,000 years to the Gallo-Roman Times, mooring at the foot of the Château de Rohan, also known as the 'Versailles of Alsace'. Dinner on board.

Thursday, Day 5

Saverne to Lutzelbourg

For early risers, there is perhaps an optional visit to a local bakery to watch skilled patissiers preparing their delicious creations, before we enjoy a cruise to our mooring at Lutzelbourg. In the afternoon, we visit the mountaintop village of La Petite Pierre with its medieval castle, then tour the outstanding René Lalique collection and see over 500 exceptional examples of Art Nouveau and Art Deco glassware. Nearby Wingen-sur-Moder is also the World War Two battleground where American infantry fought with distinction. Dinner ashore at a local restaurant.

Friday, Day 6

Lutzelbourg to Niderviller

This morning, we enjoy a cruise through beautiful Alsatian countryside, before visiting the Lehrer Crystal glassworks. We then ascend the unique Arzviller boat elevator that carries Panache 450 feet up the mountainside in minutes. After lunch we enjoy a tour of Sarrebourg, including visits to the 13th century chapel containing Marc Chagall's remarkable stained-glass window and the impressive museum of Roman and Medieval artefacts. On our return we enjoy a candlelit cruise through the two Arzviller tunnels to our final mooring at Niderviller. Captain's Farewell Dinner on board.

Saturday, Day 7 Niderviller

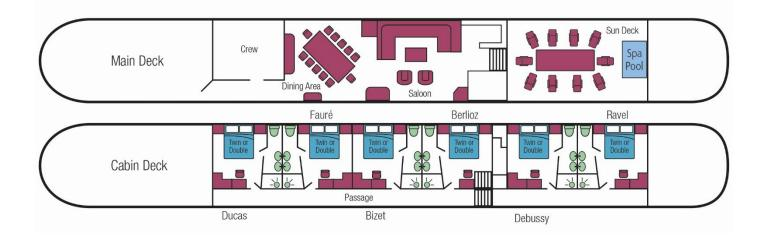
After breakfast, guests are transferred by private chauffeured minibus to their choice of location in Strasbourg.

*This is a sample itinerary and is subject to change. On alternate weeks the cruise is in the reverse direction.

Panache also cruises in Champagne, Holland, Belgium & Picardy in the Spring. See pages 60, 64 & 78

Panache is operated by a subsidiary of European Waterways Ltd.

Panache - Fact Sheet



Barge Specifics



Commercial freight barge Former purpose: Year of construction: 1959 **Dimensions:** 129ft (39.3m) x 16ft (4.85m) Year converted into a Hotel Barge: 1998 Generators: 1 x 30 kva and 1 x 40 kva Main Engine: **1 x 350 CUMMINS** Maximum speed: 12 knots Water capacity: 12,000 litres Fuel capacity: 4,000 litres

Your crew on board

| Crew of 6: | Captai | n, Tour Guide, Chef, Housekeeper, |
|----------------------|--------|-----------------------------------|
| | | Hostess & Deckhand |
| Nationality of Crew: | | European English-speaking |
| | | & other languages |

Accommodation on board

Maximum 12 passengers / 6 Junior Suites

All suites can be configured with twin beds or a double bed.

All cabin's have fitted wardrobes, 2 bedside tables with reading lamps, a writing desk & chair and a TV screen for playing DVD's mounted on the wall.

All Junior Suites have an en-suite bathroom which runs the length of the cabin and is accessed through a sliding door. Each has an extractor fan, WC, and the showers have massage jets and glass sliding doors. There are 2 wash basins with mirrors and cupboard storage below each sink with 6 shelves. All are supplied with washing gel, hand soap, shampoo, towels, hair dryer, bathrobes and slippers.

Cabin Sizes

Each junior suite** is similar in size measuring 12ft 6" (3.8m) x 11ft 6" (3.5m) equating to 150ft² (13.9m²).

**Berlioz suite is slightly larger extending to 9ft 5" (2.9m)

All the en-suite bathrooms are 11ft 6" (3.5m) x 3ft 2" (1m) and are included in the cabin sizes detailed above.

The height in all cabins is 6ft 8" (2.03m)

Each cabin has 1 large window measuring 3ft 8" (1.1m) x 1ft 6" (45cm).

Bed sizes: As a double bed 5ft 5" (1.65m) x 6ft (1.85m). As single beds, each measures 2ft 8" (80cm) x 6ft (1.85m).

All sizes are approximate.

Climate Control

Each cabin has individually controlled heating / cooling units.

Computer and Telephone

Complimentary Wi-Fi is available on board for guests bringing their own appliances. Connectivity can be limited in remote locations.

There is no passenger telephone on Panache.

Currency

The currency in Holland, Belgium & France is the Euro. We are unable to accept credit or debit cards on board.

Cycling & Walking

You are welcome to walk or cycle using the on board bicycles as often as you wish.

There are 12 all-terrain bikes and cycle helmets are provided. Children's bikes and child bike seats can be arranged if required. Please contact our Reservations team at least 8 weeks prior to your departure.

Dining Room & Saloon

The comfortable and spacious saloon is approximately $600ft^2$ (55.7m²) and is entered from the outside deck through double wooden doors and 4 steps with hand-rails.

The room is bright & airy and has 6 large panoramic windows on each side. It is divided by a glass partition, giving separate lounge and dining areas.

The lounge is furnished with a large "U shaped" leather Chesterfield which seats 10 guests. There are also 2 armchairs and a large glass coffee table. There is a library of books, CDs and DVDs and an open bar area. There is also an electronic piano.

The dining area has a large table seating up to 12 guests at a single sitting.

From the saloon there are 6 steps to the cabin area where Ravel & Debussy are located. There are 4 additional steps down to the level of the 4 other Junior Suites.

Electricity

The barge is wired for 220 and 240 volts (not 110 volts). We recommend you bring an adapter for your particular appliance, which corresponds to the standard French 2-pin plugs. If you wish to use an electrical appliance on board, please speak to a crew member on arrival to ensure it is suitable for the barge's electrical system.

European Waterways cannot be held responsible for unforeseen voltage fluctuations which sometimes occur when swapping from one voltage system to another.

Excursions

Panache has 2 vehicles for excursions and transfers. A 9seater long wheelbase Mercedes Sprinter and a 7-seater Mercedes Vito. Both vehicles are air-conditioned and the seating capacity detailed includes the driver in each.

For charter bookings, the itinerary can be adapted to suit your group's particular needs. If a destination or excursion is within a reasonable distance of the barge, we will do everything we can to arrange it. Please speak with our Reservations team in advance of your cruise and we can prearrange with the Captain.

Any guests not wishing to participate in an excursion are welcome to stay on the barge.

Facilities on board

- Spa Pool (hot tub) for 6 passengers on the sundeck
- Hi-fi Stereo system with integrated CD player, radio and iPod dock
- 12 Bikes (See Cycling & Walking)
- A small library of books & maps
- A collection of board games
- Electronic Piano
- Nordic walking sticks (on request)
- TV with built-in DVD in each Suite.

Food & Drink

All meals on board are prepared fresh by your chef and most meals are a set-menu (there is no choice available). International & regional cuisine is featured.

We are able to arrange special meals, e.g. vegetarian / no fish / vegan etc, and we are able to cater for any preferences or allergies. However it is most important that we are notified of any specific requirements at least 8 weeks prior to your departure date. Failure to notify European Waterways in advance of your cruise may result in disappointment on board.

There is no assigned seating for meals and the dining room on board Panache seats all guests at a single sitting.

Breakfast: Your day on Panache starts with a Continental breakfast with fresh breads & pastries, cereals, freshly-squeezed orange juice and hot beverages.

Lunch is usually buffet style with colourful salads, pates and cold meats accompanied by hot soup or entrée, delicious deserts and a selection of regional cheeses accompanied by quality wines selected by the chef.

Dinner is a candlelit four-course gourmet experience where our chef showcases his repertoire of dining delights. Harmonizing food and wine is essential to the dining experience and locally produced wines are served to compliment the chef's cuisine. **Captain's farewell dinner** is held on the last night of your cruise. Guests may choose to dress slightly formal.

Drinks included in the cruise price: Non-alcoholic beverages and regular or decaffeinated tea and coffee, whole or low fat milk, are offered with all meals. The well-stocked bar is open 24 hours, which includes wines, spirits, beers & soft drinks. All wines are provided with meals and there is a Champagne welcome on arrival.

Drinks not included in the cruise price: Some brands of Champagne (with the exception of the Captain's reception) and special vintage wines, however these can be purchased in advance of your cruise at cost price, please speak to our reservation team. We do not recommend specific beverage orders unless you are chartering the whole barge.

Hot Air Ballooning

Hot Air Ballooning is usually available when cruising in Holland, Belgium and the French Champagne region and some areas of Alsace.

Once on board, the Captain can arrange this directly with the hot air balloon company. Flights usually last for approximately 1 hour and are weather dependent. The cost is approximately 230 Euros per person and this should be paid directly to the balloon company on the day of the flight (they do accept credit cards).

Laundry

We recommend you bring sufficient clean clothing for your cruise. There are no laundry facilities on board and we generally cruise through rural areas where launderettes are few and far between.

Luggage / What to pack

Please try and fit everything for your cruise into one reasonably sized suitcase per person. Soft bags are preferable. There is only enough space on the barge and minibuses for up to 12 suitcases and 12 pieces of hand luggage.

Practical comfort and relaxed is the norm aboard Panache and for most excursions. The dress code for dinner is relaxed and informal, however for the Captain's Dinner on the last evening, guests tend to dress up a little.

The weather is hottest in June, July, and August when temperatures often reach the mid $30's^{\circ}C / top 80's^{\circ}F$.

Suggested things to pack:

- Light clothing including shorts and T-shirts. A sweater or lightweight jacket is recommended for evenings and the air-conditioned interiors.
- During spring and autumn, you may need medium weight clothing. A lightweight raincoat for showery times would be advisable.

- In summer, a sun hat can be useful.
- Comfortable walking shoes with textured non-slip soles are recommended.
- Panache has a spa pool so don't forget your swim wear. Towels are provided.

Medical

Please let us know in advance of your cruise if you require frequent or ongoing medical attention.

The crew are unable to administer medicines but can accompany you to a chemist for you to purchase any necessary medicines. Due to your cruise often being in a rural location, we recommend you bring all necessary medication with you.

Doctors are usually not far away for an urgent consultation and the Emergency Services can be called if required.

Problem during your Cruise

If you have a problem during your holiday, please give us the immediate opportunity to make things right. Please bring any concern to the private attention of your Captain who will often be able to solve any issue immediately.

Restricted Mobility

Please let us know in advance of your cruise if you have a physical disability and require any assistance.

Panache has a gangplank with handrail to access the barge and there are 4 steps between the deck and the Saloon.

From the Saloon to the cabin area (Ravel and Debussy) there are 6 steps. We recommend these 2 cabins for passengers with any mobility issues, however they are not wheelchair friendly.

There are 4 additional steps down to the level of the remaining 4 Junior Suites. (A total of 10 steps between the Saloon and cabins).

There are adequate handrails throughout.

Wheelchairs cannot be used on-board and can only be used to assist on excursions where there are often cobbled streets. Sometimes rough ground may hinder a wheelchair.

If you would like us to provide a wheelchair for your arrival, please notify our Reservations team at least 8 weeks before arrival. There is a small hire charge of approximately €120 which should be paid directly to the barge Captain on arrival.

Safety and Security

Once on board your Captain will talk you through the Cruise Safety Procedures. Safety Instructions are detailed on the last page of this document.

Please note that European Waterways cannot be responsible for any valuables that you bring on board. We strongly recommend that you do not bring valuables with you unless required and that you ensure that all valuables are covered by your travel insurance.

Safes are provided in each cabin on board Panache. The cabin doors are not usually locked for safety reasons.

Smoking

We have a strict non-smoking policy for safety reasons and for the comfort of your fellow passengers.

If you would like to smoke we request that you smoke outside or on the deck away from other guests.

Sundeck

The Sundeck on Panache is 375ft² (34.8m²) and for al-fresco dining and relaxing there is a large table and 12 chairs. There are large parasols providing shade. The heated hot tub seats 4 guests and measures 5ft x 7ft (1.5m x 2.1m).

Themed Cruises

Biking, Family, Golf, Walking & Wine Appreciation cruise itineraries are available for charter groups, please ask our Reservations team for more details.

Special interest cruises often have a supplement, details can be found at

Tipping

Gratuities are not included in the cruise fare. Tipping is entirely discretionary but is greatly appreciated by the crew if you are fully satisfied with the level of service on board.

As a guidance our passengers on average tip approximately 5% of the full cruise fare. All tips should be given to the Captain and are shared between the whole crew on board.

Please note gratuities can only be made on board by cash payment.

Transfers

For details of the Panache vehicles, please see "Excursions". The transfer duration on Panache cruises is approximately 1hour, with the exception of the WW1 cruise between Bethencourt sur Somme and Paris which takes 2 hours.

Water

The tap water on board Panache is potable and bottled water is available

Safety Instructions on Panache

On arrival the Captain will talk you through the Cruise Safety Procedures on board. In addition, it is important that all passengers are familiar with the safety instructions detailed below.

- Please follow the instructions of the Captain and crew at all times.
- Remember that decks can be slippery. Please wear non-slip shoes and do not run or jump whilst on board.
- Do not walk on the side or rear decks or outside the guard rails.
- Passengers are not permitted in the engine rooms, technical areas or crew accommodation at any time, or in the galley or wheelhouse unless accompanied by a crew member.
- Do not embark or disembark the barge unless the gangplank and handrail are in place or the crew have advised that it is safe to do so. Never do so when the barge is moving.
- Be careful when the vessel is being moored up with the barge ropes. In particular do not step into a loop in the rope or try to release the mooring rope from a bollard.
- Keep clear of any overhead obstructions and remain seated if on deck whilst the barge passes under bridges with restricted headroom.
- Do not attempt to touch the sides of any lock or bridge.
- Do not open lower deck portholes whilst the barge is moving.
- Life jacket preservers are located in designated lockers in your cabin or in designated deck lockers. Once on board, please take the time to identify their location and read the instructions.
- For fire safety reasons, smoking is not permitted anywhere inside the barge.
- The barge's equipment such as the hot-tub and bicycles must only be used following preparation by the crew. Use of the bicycles and the hot tub is at your own risk. Breakable glasses are not permitted in the hot tub and alcohol consumption is not advised.
- There is an open bar policy on board. However, excessive alcohol consumption can be dangerous, particularly in a warm climate and in proximity to deep water and the Captain has the discretion to withhold alcohol if safety to passengers or crew is at risk.

In an emergency

- Keep calm. Do not return to your cabin to recover your possessions.
- If you discover a fire on board, sound the fire alarm and notify a crew member immediately. If possible, close doors behind you to confine the fire. Please take the time to identify the location of fire alarms and fire extinguishers.
- If the alarm sounds or you hear repeated continuous blasts on the barge horn, you must, if possible, assemble on the sundeck for further instructions.
- If you discover water below deck, notify a crew member immediately and go to the sundeck to await further instructions.
- If you are in your cabin and the way to the sundeck is obstructed, follow the signs to the alternative fire exit. Please take the time to identify all fire exits.
- There is a defibrillator in case of cardiac arrest. Instructions are in English and located by the machine.
- The emergency number for fire, police or medical assistance on all public phone networks is 112.

Please ask a member of the crew on board if you require any further safety advice